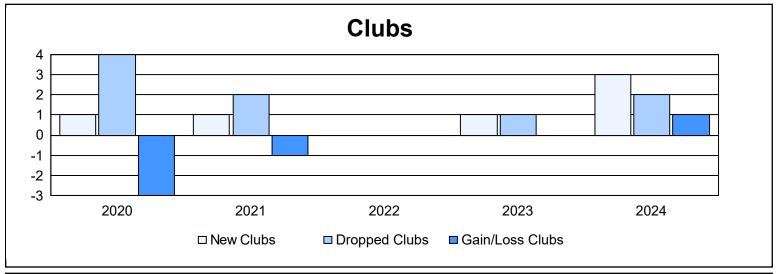
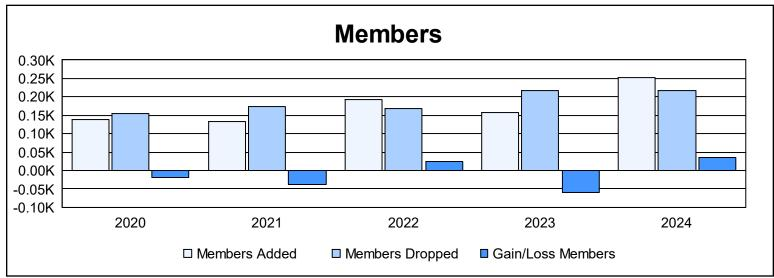
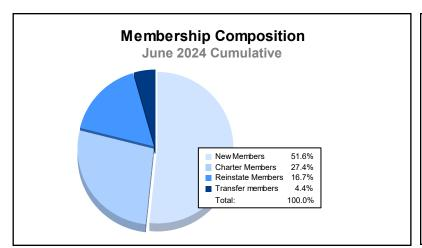
District 4 L5

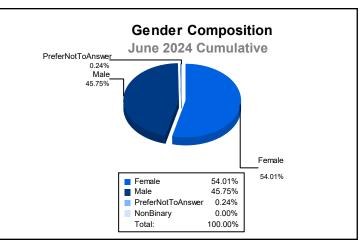
As of June 2024 Cumulative

Year	New Clubs	Dropped Clubs	Gain/ Loss Clubs	New Members	Charter Members	Reinstate Members	Transfer Members	Total Member Added	Total Members Dropped	Gain/ Loss Members
2019-2020	1	4	-3	91	27	7	13	138	156	-18
2020-2021	1	2	-1	92	30	6	6	134	173	-39
2021-2022	0	0	0	169	2	10	12	193	168	25
2022-2023	1	1	0	106	22	23	6	157	218	-61
2023-2024	3	2	1	130	69	42	11	252	216	36
Average	1	2	-1	118	30	18	10	175	186	-11









MBR0065 Page 2 of 2 8/14/2024 5:25:18PM